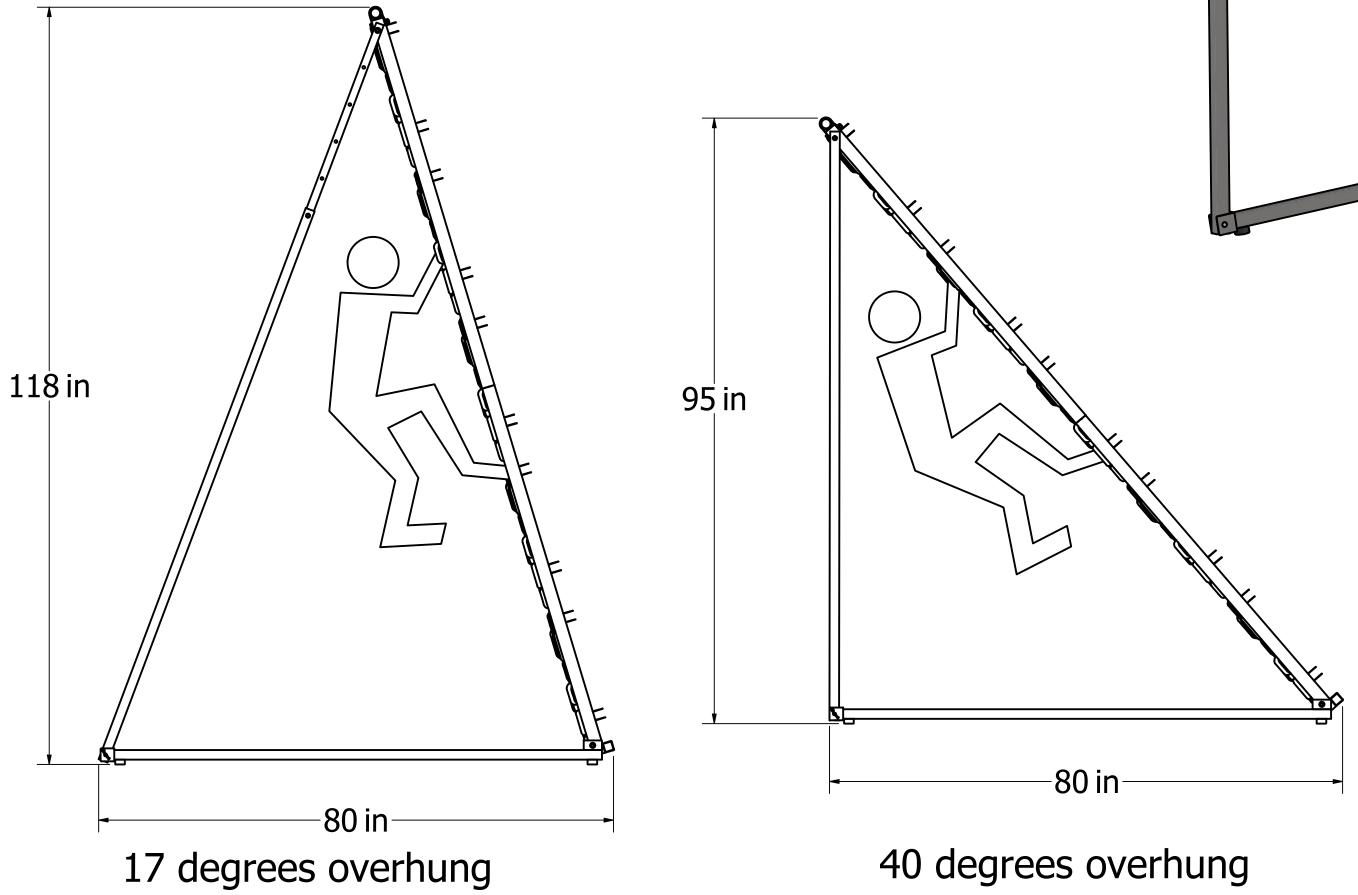
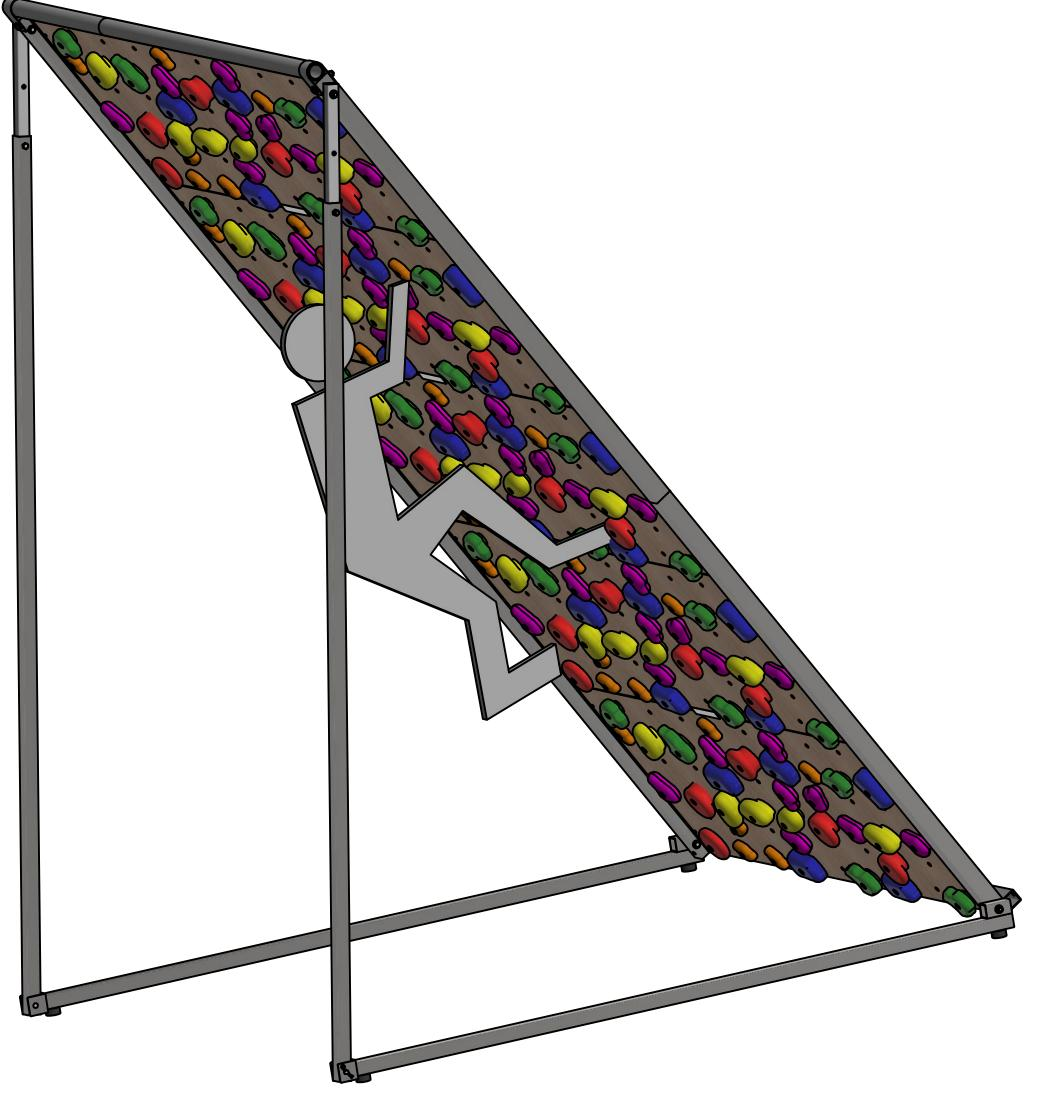
Boulerboard_® 6 Foot training station

The Boulderboard6 is a small, freestanding training wall designed for climbing-focused and upper body power training. It is attractive, light weight and can be easily collapsed flat for storage. It can be ordered in a Base version with frame and panels only or the Pro Package that is fully outfitted with a crashpad and 42 training holds. It is used in both residential and commercial training areas.

The Boulderboard6 Base unit can fit under an 8-foot ceiling at it's steepest angle of 40 degrees, with an angle extension that allows multiple angles up to 17 degrees with taller ceilings. The unit has a 6x10 foot climbing surface equipped with a generous 255 threaded potential hold locations. The top has a sturdy pullup bar for additional training options.






Specifications:

Weight: 250 pounds. Construction: Steel framework with custom-machined wood panels. Placement: Inside standard - outside with exterior upgrade. Width of climbing surface: 6 feet. Total length of climbing surface: 10 feet. Number of possible hold placements: 255. T-nuts: 3/8-16 pre-installed. Angle: 40 degrees overhanging. Frame color: Anthracite Gray. Panel color: Natural Wood with water based clear coat. Warranty: 1 year limited warranty.

Boulderboard® Angles		
Angle (degrees overhung)	Extender hole	Height (in)
17	5	118
22	4	115
27	3	111
32	2	106
36	1	101
40	No extender	95





Rev date: 4/24/20